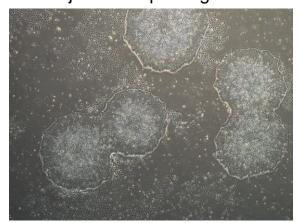
[CiRA-j-1457] Morphology of iPSC colonies

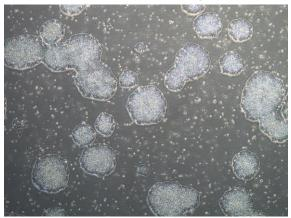
CiRA-j-1457-A: passage-3



CiRA-j-1457-B: passage-3



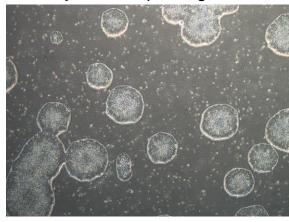
CiRA-j-1457-C: passage-3



CiRA-j-1457-D: passage-3



CiRA-j-1457-E: passage-3



CiRA-j-1457-F: passage-3



(All images were captured at 4x magnification)



This project was supported by AMED, Japan Agency for Medical Research as a research program of "Fundamental research of promote establishment of disease-specific iPS cells".